Holiday Barometer among Europeans & Americans



SCOPE OF THE 2019 SURVEY







METHODOLOGY



Samples

In each country, the survey was conducted on a representative sample of each the population, aged 18 years and older (aged 16 and up in Brazil), put together using the quota method (gender, age, profession) after stratification by region and by city size.



Timeline

The field studies were carried out between March 18th and April 10th 2019



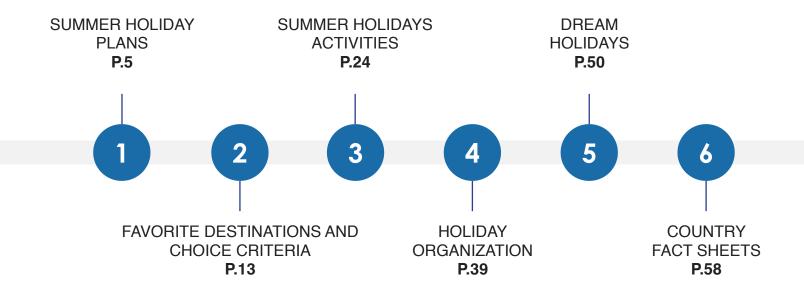
Method of data collection

Online survey in the 12 countries





CONTENTS







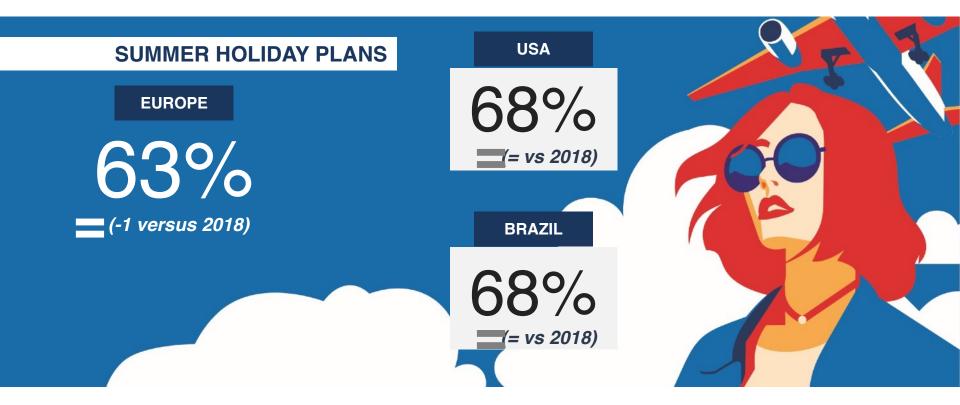


- > Summer holiday plans
- > Budget
- > Summer trip duration





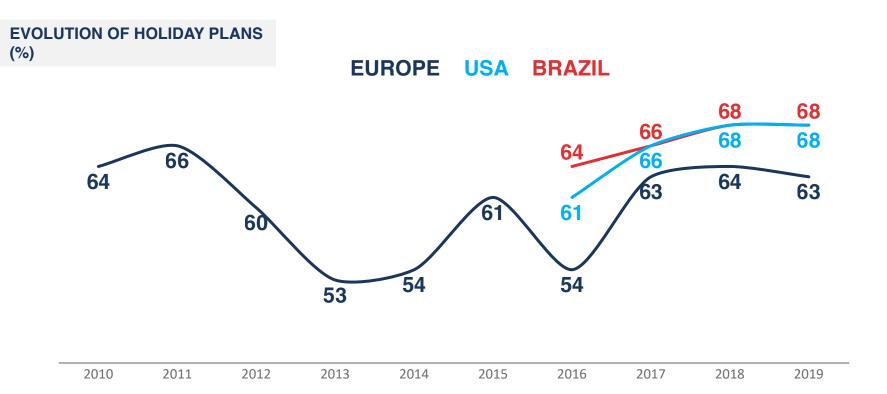
SUMMER HOLIDAY PLANS ARE STABLE IN 2019 AMONG EUROPEANS AND AMERICANS








CONSOLIDATING A POSITIVE TREND SINCE 2016







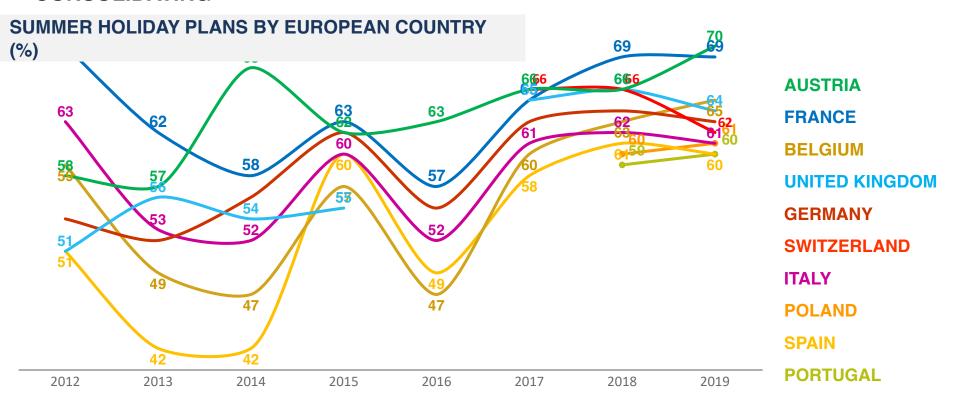
BUT AMONG EUROPEANS, SITUATIONS ARE QUITE DIVERSE







OVERALL, EXCEPT FOR SWITZERLAND, HOLIDAY PLANS ARE CONSOLIDATING







THE AVERAGE BUDGET IS INCREASING IN EUROPE, BUT DECREASING FOR AMERICANS




EUROPE

€ 2,019+3% vs 2018

HOLIDAY BUDGET IN THE EURO ZONE

(Excluding United Kingdom, Switzerland and Poland)

€2,099 +5% VS 2018

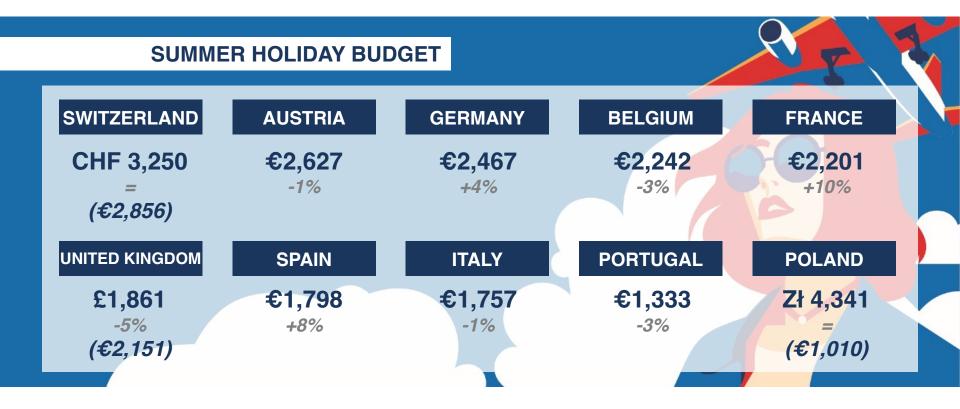








THE BUDGET INCREASE IN EUROPE IS DRIVEN BY FRANCE, SPAIN AND GERMANY







FRANCE AND BRAZIL ARE THE ONLY COUNTRIES TO TAKE 2 WEEKS OR MORE OF SUMMER HOLIDAYS

SUMMER HOLIDAY DURATION

(weeks on average)










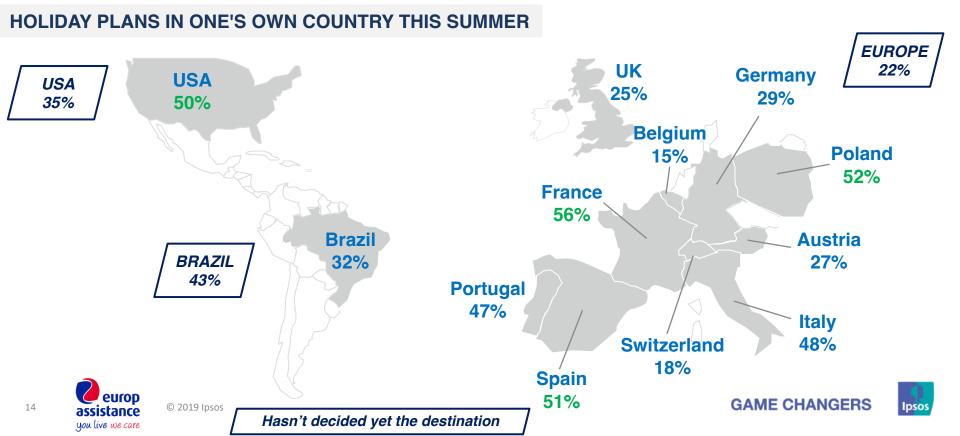
FAVORITE DESTINATIONS

- > Summer destinations (country)
- > Summer destinations (type of location)
- > Choice criteria for destination

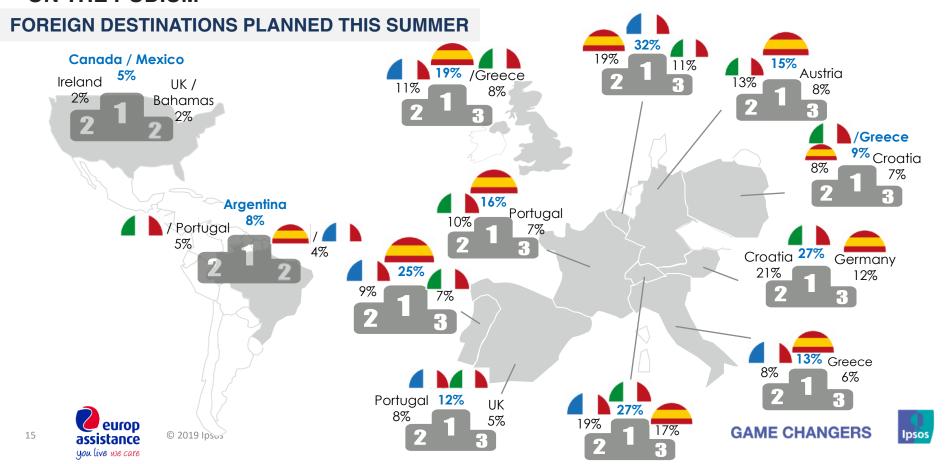




AMERICAN, SPANISH, FRENCH AND POLISH HOLIDAYMAKERS ARE MOSTLY STAYING IN THEIR OWN COUNTRY DURING SUMMER. AMERICANS AND BRAZILIANS ARE THE MOST UNDECISIVE



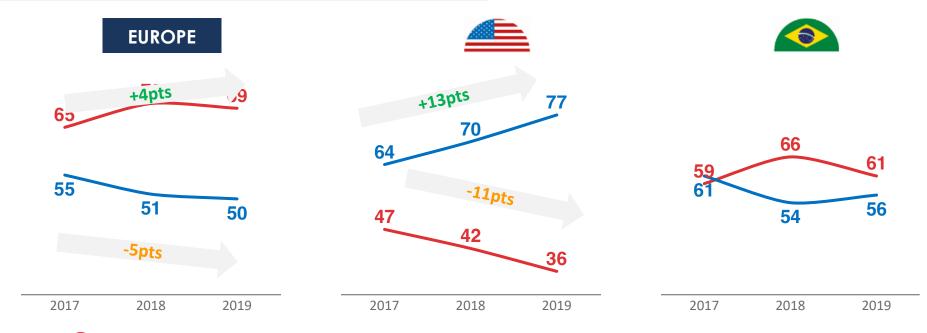
WHEN AMERICANS AND BRAZILIANS INTEND TO GO ABROAD, THEY CHOSE NEIGHBORING COUNTRIES FIRST. IN EUROPE, FRANCE, SPAIN AND ITALY ARE STILL ON THE PODIUM



EUROPEANS ARE INCREASINGLY GOING ABROAD WHEREAS AMERICANS ARE INCREASINGLY TRAVELLING WITHIN THE UNITED STATES

HOLIDAY PLANS FOR THE SUMMER

Among those who have already decided their destination







ABROAD





THE SEASIDE DOMINATES SUMMER DESTINATIONS FOR THE EUROPEANS

SUMMER HOLIDAY PREFERENCES























62%

62% 57% 64% 61% 68% 57% 67% 67% 62%



« At the seaside »









YET, EUROPEANS ARE INCREASINGLY ATTRACTED BY THE MOUNTAINS AND THE COUNTRYSIDE

SUMMER HOLIDAY PREFERENCES

1	EUROPE					4					(D)
	25%	15%	31%	23%	45%	22%	23%	19%	26%	18%	34%
*	20%	23% +5	14% +2	16%	24%	19% +4	21% +5	16%	18%	36% +2	17% +3
Min	22% +3	24% +3	33% +4	22% +4	20% +3	9% +2	23% +3	23%	21%	18% +2	22%
	21%	21%	25%	19%	10%	23%	25%	20%	21%	32%	16%











AMERICANS AND BRAZILIANS ARE ALMOST EQUALLY INTERESTED IN THE SEASIDE AND CITY TRIPS

SUMMER HOLIDAY PREFERENCES







45%

50%



42%

46%



28%

21%



25%

26%



23%

30%











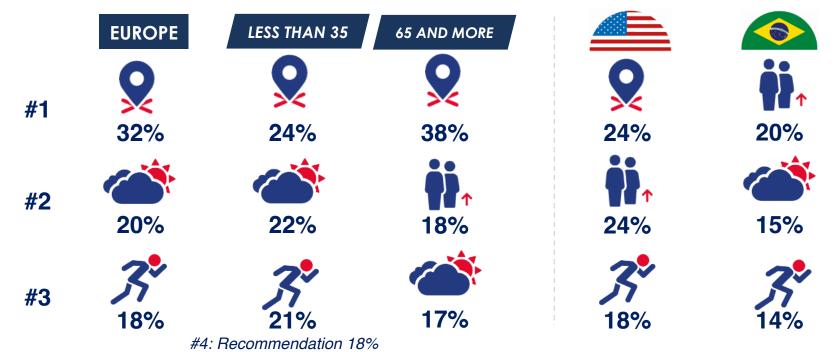






ACTIVITIES AND RECOMMENDATIONS ARE A MAJOR MOTIVATION FOR YOUNGER PEOPLE WHEREAS THE ELDERLY FAVOR VISITING FRIENDS AND FAMILY

MOTIVATIONS FOR THE CHOICE OF DESTINATION























AMERICANS TAKE MORE IN CONSIDERATION TRAVEL TIME AND RISK OF PERSONAL ATTACK WHEN CHOOSING THEIR DESTINATION, BRAZILIANS HEALTH AND TERRORIST RISKS. BUDGET REMAINS #1 FOR ALL.

FACTORS THAT PLAY AN 'ESSENTIAL' ROLE IN CHOOSING A DESTINATION 1/2







The budget you intend on allocating	53%	#1	#1
The climate	47%	#3	#10
The possibility of taking part in leisure or cultural activities	43%	#2	#5
The risk of a terrorist attack	42%	#5	#3
Health risks	38%	#7	#2
The risk of a personal attack	38%	#4	#4
The risk of a Zika virus infection	34%	#11	#6
The quality of the tourist infrastructures on site	32%	#10	#7
The time it takes to travel to your holiday destination	30%	#6	#16
The political climate in the destination country	30%	#11	#14



GAME CHANGERS

ECOLOGICAL FOOTPRINT OF THE TRIP RANKS QUITE HIGH FOR BRAZILIANS COMPARED TO OTHER COUNTRIES, AND SO DOES THE LANGUAGE FOR THE AMERICANS

FACTORS THAT PLAY AN 'ESSENTIAL' ROLE IN CHOOSING A DESTINATION 2/2

	EUROPE	20)19
Risks of social unrest	29%	#9	#12
The risk of a natural disaster	28%	#13	#7
Your ability to speak the destination country's language	20%	#7	#14
The economic situation in your holiday destination	18%	#14	#16
The ecological footprint of the trip	17%	#17	#9
The quality of the internet access	15%	#16	#12
The exchange rates of the destination country's currency	15%	#15	#11



RANK ____

HOLIDAYMAKERS ARE LESS FEARFUL OF THE TERRORIST RISK THAN 2 YEARS AGO. EUROPEANS ARE ALSO LESS FEARFUL OF RISKS OVERALL

FACTORS THAT PLAY AN 'ESSENTIAL' ROLE IN CHOOSING A DESTINATION

EUROPE





The risk of a terrorist attack

42% (-6pts)

33% (-7pts)

61% (-7pts)

The risk of a personal attack 38%

38% *(-3pts)*

The risk of a Zika virus infection 34% (-1pt)

Risks of social unrest 29% (-4pts)

The risk of a natural disaster 28% (-1pt)

(-XX; +XX : Evolution vs 2017)





3. SUMMER HOLIDAYS ACTIVITIES

- > Travel partners
- > Summer activities
- > Focus on atypical activities
- > Relationship to work during summer holidays
- > Focus on children activities





SUMMER HOLIDAYS ARE MOSTLY SHARED WITH THE CLOSEST MEMBERS OF THE FAMILY (PARTNER AND CHILDREN)

TRAVEL PARTNERS	EUROPE		
Your partner	71%	67%	57%
Your children	34%	31%	42%
Your friends	17%	18%	17%
Your parents	9%	14%	15%
Alone	9%	12%	12%
Your siblings	6%	11%	8%
Your extended family	4%	8%	6%
0.1100			I





HOLIDAYMAKERS STILL PLAN TO ENJOY A RELAXING SUMMER VACATION SUROUNDED BY THEIR FAMILY MEMBERS, ESPECIALLY IN BRAZIL

ACTIVITIES PLANNED DURING SUMMER HOLIDAYS	EUROPE		
Relax, have peace of mind	54%	40%	44%
Come together as a family, with your spouse or with friends	45%	47%	41%
Discover new cultures, enjoy a total change of scenery	42%	44%	27%
Enjoy your home	15%	13%	22%
Take time to read, learn new things	12%	15%	21%
Play sports (rambling, mountain climbing, etc.)	11%	12%	13%
Make new friendly or romantic acquaintances	10%	10%	15%





SPANISH, PORTUGUESE AND BRITISH HOLIDAYMAKERS ENJOY DISCOVERING NEW **CULTURES. GERMANS, ITALIANS AND POLISH PREFER SPENDING TIME WITH THEIR FAMILY**

ACTIVITIES PLANNED DURING SUMMER HOLIDAYS

								(1)
Relax	52%	50%	58%	62%	54%	44%	44%	64%
Family time	43%	50%	28%	50%	47%	47%	54%	23%
Discover new cultures	52%	29%	56%	34%	37%	37%	39%	66%
Enjoy home	12%	24%	12%	15%	18%	28%	11%	9%
Make new acquaintances	7%	8%	13%	12%	11%	9%	12%	6%







WHEN TRAVELING WITH FRIENDS, EUROPEANS TEND TO ENJOY MORE ACTIVE

EUROPE

ACTIVITIES PLANNED DURING SUMMER HOLIDAYS	FAMILY	FRIENDS	ALONE
Relax, have peace of mind	53%	44%	53%
Come together as a family, with your spouse or with friends	51%	44%	21%
Discover new cultures, enjoy a total change of scenery	48%	53%	51%
Enjoy your home	10%	9%	14%
Take time to read, learn new things	11%	12%	17%
Play sports (rambling, mountain climbing, etc.)	12%	16%	13%
Make new friendly or romantic acquaintances	9%	18%	19%



AMERICANS AND BRAZILIANS HAVE TRIED MORE ATYPICAL ACTIVITIES WHEN TRAVELING THAN THE EUROPEANS

ATYPICAL ACTIVITIES	EUROPE		
Camping in the wilderness	28%	46%	22%
Staying at a local's home	27%	28%	36%
Staying in a cabin in the nature	22%	38%	34%
Backpacked around the world	16%	7%	18%
Ecological trip	15%	15%	33%
Solidarity tourism	12%	12%	23%
Hosting travelers	8%	7%	19%
Swapping apartment/house	6%	5%	14%

AMONG THE EUROPEANS, THE FRENCH, SPANISH, SWISS, POLISH AND PORTUGUESE ARE THE MOST INTERESTED BY NEW TYPES OF ACTIVITIES EUROPE

ATYPICAL ACTIVITIES					EUROPE
					(9)
Camping in the wilderness	25%	40%	30%	52 %	35%

22%

22%

16%

25%

16%

37%

28%

23%

15%

16%

42%

44%

17%

21%

10%

GAME CHANGERS

61%

18%

9%

16%

9%

31%

14%

27%

15%

15%

Staying at a local's home

Staying in a cabin in the nature

Backpacked around the world

you live we care

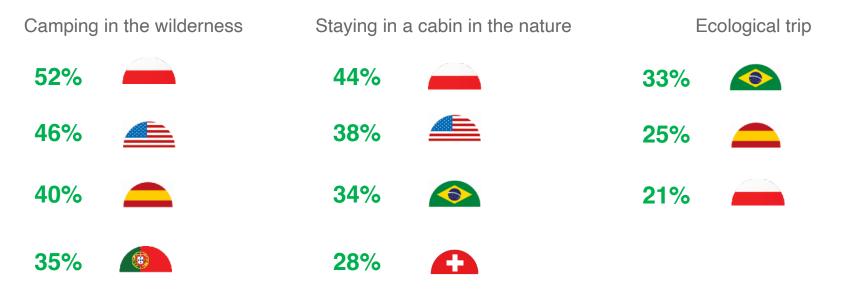
© 2019 lpsos

Ecological trip

Solidarity tourism

NATURE ORIENTED ACTIVITIES ARE MOSTLY POPULAR IN POLAND AND IN THE US

ATYPICAL ACTIVITIES – NATURE ORIENTED

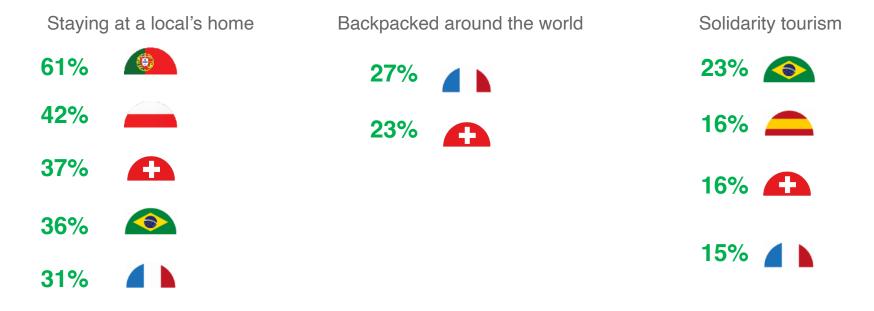






IN FRANCE AND SWITZERLAND, IMMERSIVE ACTIVITIES THAT ALLOW TO DISCOVER NEW CULTURES AND PEOPLE ARE WELL APPRECIATED

ATYPICAL ACTIVITIES – PEOPLE ORIENTED







MOST OF THE EUROPEANS WILL COMPLETELY DISCONNECT FROM WORK DURING THEIR HOLIDAYS

RELATIONSHIP TO WORK DURING HOLIDAYS

EUROPE

Among those concerned

69% <i>+3</i>	You will completely disconnect from your job
---------------	--

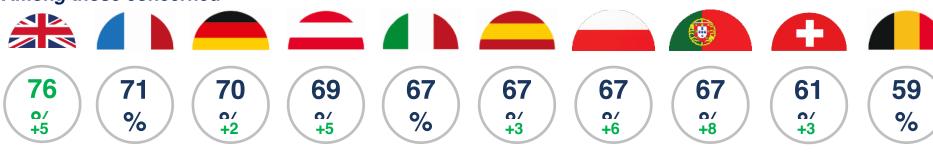
- 19% -1 You will still check your emails, but will not necessarily respond to them
 - 9% -1 You will answer emails and/or calls
 - 4% = You will continue to work, even if only from time to time

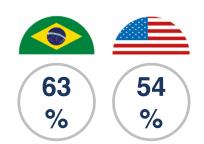


THE TENDENCY TO COMPLETELY DISCONNECT FROM WORK IS GROWING AMONG THE EUROPEANS

WILL COMPLETELY DISCONNECT FROM YOUR JOB

Among those concerned







MOST OF THE HOLIDAYMAKERS WHO INTEND TO WORK DURING SUMMER HOLIDAYS PLAN TO DO IT FOR LESS THAN 2 HOURS PER WEEK

INTENDED WORK DURATION PER WEEK

Among concerned people

	EUROPE		
LESS THAN 30 MINUTES	26%	20%	30%
BETWEEN 30 MINUTES AND 2 HOURS	46%	50%	48%
MORE THAN 2 HOURS	21%	24%	19%





CHILDREN MOSTLY TRAVEL WITH THEIR PARENTS DURING SUMMER HOLIDAYS.

Stay with their grandparents

Go on holidays with friends

Go to summer camp

STAYING AT HOME AND GOING TO US THAN ELSEWHERE	SUMMER	CAMP IS ALSO MOF	RE POPULAR IN THE
CHILDREN ACTIVITIES DURING SUMMER			
HOLIDAYS	EUROPE		
Come on a trip	66%	59%	46%

Come on a trip	66%	59%	46%
Stay at home	25%	36%	27%

17%

17%

5%

4%

17%

10%

7%

2%

Go to school

17%

7%

9%

4%

CHILDREN ACTIVITIES DURING SUMMER **HOLIDAYS**

Come on a trip

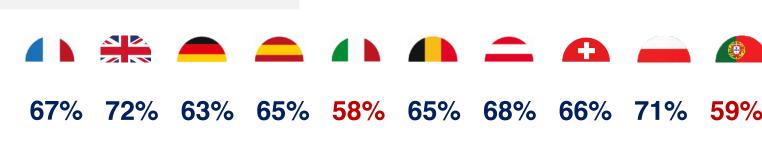
Stay at home

Stay with grandparents

Go to summer camp

you live we care

37



30%

7%

© 2019 lpsos

72%

16%

8%

STAYING AT HOME OR WITH GRANDPARENTS IS PARTICULARLY COMMON IN FRANCE

63% 65% <mark>58%</mark> 65% 68%

10% 12% 15% 14% 10%

33% 26% 22% 21% 26% 26% 24% 14% 13%

12% 14% **11%** 20% 21% 17%

66% 71%

9%

GAME CHANGERS

6%

WHEN GROWING OLDER, FRIENDS BUT A MAJORIT				
CHILDREN ACTIVITIES DURING HOLIDAYS	SUMMER	1		EUROPE
HOLIDATO	3 y.o or less	4 to 8 y.o	9 to 12 y.o	More than 12 y.o
Come on a trip	71%	70%	70%	67%
Stay at home	24%	26%	25%	29%

17%

6%

3%

ZO /0

23%

13%

12% 13%

12%



5% 7% 5% 3%

20%

15%

2% Go to school **GAME CHANGERS**

Go on holidays with friends

Stay with their grandparents


Go to summer camp

4

HOLIDAY ORGANIZATION

- > Traveler types
- > Anticipation of booking
- > Accommodation
- > Focus on atypical accommodation
- > Choice criteria for accommodation
- > Review posting after a trip





BEFORE GOING ON A TRIP, EUROPEANS AND AMERICANS ARE MOSTLY LOOKING FOR THE BEST DEALS, ESPECIALLY YOUNGER PEOPLE

IRAVELERS TYPE					
	EUROPE	LESS THAN 35 65 AND MORE			
Looks for the best deals before booking	34%	39%	25%	37%	26%
Plans the bare minimum only	26%	25%	29%	22%	20%
Plans every details	16%	18%	14%	14%	27%
Plans very little in advance	13%	11%	17%	16%	17%
Gets back most often to the same place	11%	7%	15%	11%	10%





PEOPLE TRAVELING ALONE ARE MORE LIKELY TO GO BACK TO THE SAME PLACE AND PLAN VERY LITTLE IN ADVANCE, AND LESS LIKELY TO LOOK FOR THE BEST DEALS

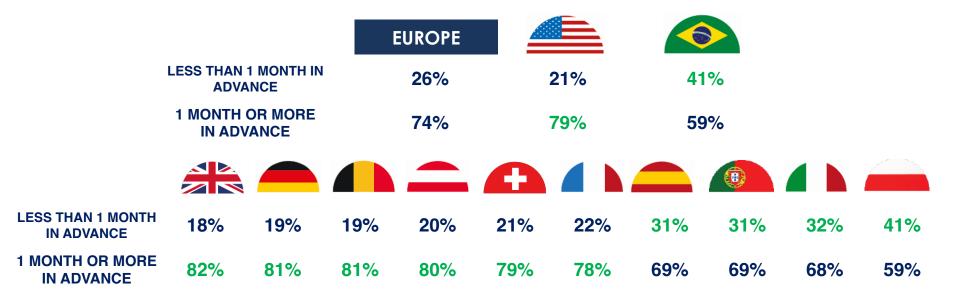
TRAVEL	ERS	TYP	E
---------------	------------	------------	---

	FAMILY	FRIENDS	ALONE
Looks for the best deals before booking	36%	39%	25%
Plans the bare minimum only	30%	33%	32%
Plans every details	16%	15%	16%
Plans very little in advance	11%	10%	16%
Gets back most often to the same place	7%	3%	11%
europ			GAME CHANGERS



IN EUROPE, NORTHERN COUNTRIES ANTICIPATE MORE THAN SOUTHERN COUNTRIES. AMERICANS ARE AMONG THOSE WHO ANTICIPATE THE MOST, BRAZILIANS THE LEAST

ANTICIPATION OF BOOKING/ PAYMENT FOR A TRIP







AMONG EUROPEANS, YOUNGER PEOPLE ANTICIPATE LESS THEIR HOLIDAYS THAN THE ELDERLY

ANTICIPATION OF BOOKING/ PAYMENT FOR A TRIP (%)

	EUROPE	LESS THAN 35	65 AND MORE
LESS THAN 1 MONTH IN ADVANCE	26%	30%	22%
1 MONTH OR MORE IN ADVANCE	74%	70%	78%





HOTEL REMAINS THE MOST POPULAR ACCOMMODATION AMONG HOLIDAYMAKERS, ESPECIALLY IN THE US. EUROPEANS ALSO ENJOY HOUSE RENTALS

PREFERRED TYPE OF ACCOMMODATION

	EUROPE	A000	
Hotel	48%	61%	56%
Rental of a house or apartment	34%	16%	21%
Friends'/family's houses or in your holiday home	23%	31%	33%
A bed & breakfast	16%	13%	11%
Camping	11%	17%	9%
A motor home, camping trailer or mobile home	5%	6%	5%
Boat (e.g. cruise)	6%	11%	10%
europ © 2019 Ipsos			GAME CHA



RENTING HOUSES OR APARTEMENT IS MOSTLY POPULAR AMONG THE YOUNGEST AND THE HOLIDAYMAKERS TRAVELING WITH FRIENDS

PREFERRED TYPE OF ACCOMMODATION			EUROPE		
	LESS THAN 35	65 AND MORE	FAMILY	FRIENDS	
Hotel	50%	51%	48%	53%	
Rental of a house or apartment	38%	28%	34%	39%	
Friends'/family's houses or in your holiday home	26%	24%	23%	26%	
A bed & breakfast	20%	12%	16%	24%	
Camping	14%	5%	11%	14%	





THE FRENCH, BRAZILIAN AND POLISH HOLIDAYMAKERS ARE MORE INTERESTED TO TRY NEW KINDS OF ACCOMMODATION AND TRANSPORTATION MEANS

INTEREST FOR ATYPICAL ACCOMMODATION

	4					
Renting an entire private home	57%	45%	48%	34%	35%	44%
Renting a shared space in a private home	27%	34%	53%	20%	21%	15%
Car-sharing	22%	31%	18%	11%	12%	8%
Home exchange	17%	20%	21%	9%	8%	10%





VALUE FOR MONEY AND LOCATION ARE THE TWO MAIN CRITERIA WHEN CHOOSING A HOLIDAY ACCOMMODATION

CHOICE OF ACCOMODATION			
	EUROPE		
Value for money	66%	64%	55%
Location	52%	58%	42%
Travelers' reviews	31%	30%	27%
Available services	24%	27%	36%
Pictures of the place	22%	18%	16%
Promotional offers	16%	19%	35%
Hotel chain reputation	13%	19%	23%
euron	1		

you live we care

TRAVELER'S REVIEWS ARE MOSTLY USED BY THE YOUNGEST AND THE HOLIDAYMAKERS TRAVELING WITH FRIENDS

CHOICE OF ACCOMODATION

EUROPE

	LESS THAN 35	65 AND MORE	FAMILY	FRIENDS
Location	48%	58%	52 %	54%
Traveler's reviews	40%	18%	31%	37%
Pictures of the place	28%	14%	22%	25%
Promotional offers	20%	12%	16%	18%

COMING BACK FROM A TRIP, HOLIDAYMAKERS MOSTLY POST ONLINE REVIEWS ABOUT THE HOTEL THEY STAYED IN

REVIEW POSTING AFTER A TRIP

	EUROPE			
Hotel	62%	59%	70%	
Restaurant	54%	60%	69%	
Private rental	48%	39%	57%	
Tourist attraction	45%	46%	66%	
Airline	35%	39%	59%	





5. DREAM HOLIDAYS

> What if your summer holiday budget was doubled?

> What monuments or sites would you like to visit at least once in your life?





WITH A DOUBLED BUDGET, HOLIDAYMAKERS WOULD TRAVEL MORE FREQUENTLY, LONGER AND FURTHER. MANY DIFFERENCES DEPENDING ON THE COUNTRY

WHAT IF YOUR SUMMER HOLIDAY BUDGET WAS DOUBLED?

	EUROPE		
Would travel more frequently	36%	30%	20%
X Would travel longer	20%	17%	21%
Would travel to other destinations	17%	20%	21%
Would book a better accommodation	9%	10%	10%
Would spend more on site	13%	14%	14%
Would improve transportation	3%	5%	4%
Would bring more people with them	3%	4%	10%





GERMANS AND BELGIANS WOULD ALSO SPEND MORE ON SITE

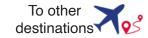
WHAT IF YOUR SUMMER HOLIDAY BUDGET WAS DOUBLED? Would travel...

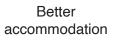
									•
X ++ 35%	36%	40%	35%	32%	40%	44%	38%	X ++ 37%	28%
25 %	20%	22%	21%	21 %	22 %	20%	7 6 21%	19%	7 ++ 27%
16%	15%	14%	16%	18%	14%	13%	14%	16%	21%




















5 OF THE TOP 10 SITES EUROPEANS WOULD WANT TO SEE ARE WONDERS OF THE WORLD

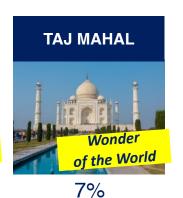
MONUMENTS OR SITES TO VISIT AT LEAST ONCE IN YOUR LIFE


EUROPE
























THE EIFFEL TOWER IS #1 IN 7 EUROPEAN COUNTRIES

MONUMENTS OR SITES TO VISIT AT LEAST ONCE IN YOUR LIFE

									1				
EIFFEL TOWER	16%	EIFFEL TOWER	16%	EIFFEL TOWER	9%	EIFFEL TOWER	19%	EIFFEL TOWER	14%	EIFFEL TOWER	12%	EIFFEL TOWER	15%
Pyramids	11%	Pyramids	12%	Coliseum	6%	Pyramids	12%	Pyramids	14%	Pyramids	9%	Taj Mahal	10%
Statue of Liberty	8%	Taj Mahal	11%	Pyramids	5%	Statue of Liberty	10%	Great Wall of China	11%	Great Wall of China	9%	Pyramids	8%
Great Wall of China	6%	Great Wall of China	8%	Great Wall of China	3%	Great Wall of China	9 %	Statue of Liberty	9 %	Grand Canyon	6%	Great Wall of China	5%
Niagara Falls	6%	Statue of Liberty	7 %	Statue of Liberty	3%	Taj Mahal	7 %	Taj Mahal	8%	Coliseum	5%	Machu Picchu	5%
Taj Mahal	5%	Coliseum	6%	Taj Mahal	2%	Machu Picchu	7%	Machu Picchu	6%	Vatican	4%	Vatican	3%
Grand Canyon	4%	Pisa Tower	5%	Machu Picchu	2%	Grand Canyon	4%	Niagara Falls	6%	The Louvre	4%	The Louvre	3%
Machu Picchu	3%	Grand Canyon	4%	Niagara Falls	2%	Niagara Falls	4%	Grand Canyon	5%	Wavel Castle	4%	Statue of Liberty	3%
Coliseum	3%	Machu Picchu	4%	Petra	2 %	Pisa Tower	3%	Coliseum	4%	Statue of Liberty	3%	Pisa Tower	3%
Pisa Tower	3%	Niagara Falls	3%	Sagrada Familia	2%	Big Ben	3%	Pisa Tower	3%	Machu Picchu	3%	Disneyland	3%
Golden Gate Bridge	3%	Petra	3%			Ayers Rock	3%	Northern Lights	3%	Niagara Falls	3%	 	
					1	Golden Gate Bridge	3%		D.100		_	·	
							~~		Diffe	erent from the	Europ	pean Iop 10	

Sydney Opera

THE EIFFEL TOWER IS ALSO IN THE TOP 3 FOR AMERICANS AND BRAZILIANS. THE EGYPTIAN PYRAMIDS ARE THE OTHER DREAM MONUMENT TO VISIT

MONUMENTS OR SITES TO VISIT AT LEAST ONCE IN YOUR LIFE











12% 8% 7% 6%

Grand Canyon	22%	EIFFEL TOWER	19%
EIFFEL TOWER	11%	Corcovado Christ	15%
Mont Rushmore	11%	Pyramids	8%
Pyramids	8%	Statue of Liberty	8%
Yellowstone	8%	Disneyland	5%
Statue of Liberty	7%	Coliseum	4%
Great Wall of China	5%	Fernando de Noronha	4%
Niagara Falls	5%	Machu Picchu	3%
Machu Picchu	4%	Pisa Tower	3%
Taj Mahal	3%	Sugarloaf Mountain	3%
Yosemite	3%	lguazù Falls	3%

PYRAMIDS	14%
Taj Mahal	9%
Great Wall of China	8%
Eiffel Tower	7 %
Statue of Liberty	7 %
Machu Picchu	6%
Grand Canyon	5%
Niagara Falls	5%
Pisa Tower	3%
The Louvre	3%
Mont Saint Michel	3%

			_
PYRAMIDS	17%	PYRAMIDS	12%
Grand Canyon	11%	Taj Mahal	8%
Great Wall of China	10%	Machu Picchu	7 %
Taj Mahal	9%	Eiffel Tower	6%
Eiffel Tower	8%	Great Wall of China	6%
Machu Picchu	7 %	Statue of Liberty	5%
Statue of Liberty	5%	Grand Canyon	5%
Niagara Falls	5%	Niagara Falls	3%
Barrier Reef	4%	Pisa Tower	3%
Northern Lights	4%	Coliseum	2%
Stonehenge	4%	Petra	2 %
Ayers Rock	4%	Angkor Vat	2%





LIVING IN VAST COUNTRIES, AMERICANS AND BRAZILIANS FAVOR NATIONAL MONUMENTS OR SITES TO VISIT

MONUMENTS OR SITES TO VISIT AT LEAST ONCE IN YOUR LIFE Countries of the most quoted places

	EUROPE	A888	
#1	United States	United States	Brazil
	18%	44%	23%
#2	France	France	France
#2	14%	12%	20%
#3	Egypt	Egypt	United States
	11%	8%	10%





AMERICANS MENTION MORE NATURAL SITES THAN EUROPEANS AND BRAZILIANS

MONUMENTS OR SITES TO VISIT AT LEAST ONCE IN YOUR LIFE







Monuments 52%

Monuments 47%

Monuments 43%

Natural sites 18%

Natural sites 39%

Natural sites 13%





COUNTRY **FACT SHEETS** europ GAME CHANGERS you live we care

FRANCE





HOLIDAY PLANS

HOLIDAY PLANS 69% (=)

Vs Europe 63% (-1pt)

BUDGET €2,201 (+10%)

Vs Europe €2,019 (+3%)

HOLIDAYS IN THEIR OWN COUNTRY
56% (-1pt)

PREFERRED FOREIGN

DESTINATIONS
Spain 16% (=)
Italy 10% (+2pts)
Portugal 7% (=)

ECOLOGICAL TRIPS

Has already been on one 15% Would be interested in it 39%

Ecological footprint of the trip plays a vital role in choosing a destination 16%

DOMINANT TRAVELER TYPE

Planning the bare minimum, such as hotel and transportation 34% *Vs Europe 26%*

DREAM HOLIDAYS

IF THE HOLIDAY BUDGET WAS DOUBLED

Would travel more frequently 35% *vs Europe 36%*

FAVORITE MONUMENTS/SITES
TO VISIT

Pyramids 14%
Taj Mahal 9%
Great Wall of China 8%





UNITED KINGDOM





HOLIDAY PLANS

HOLIDAY PLANS 64% (-2pts)

Vs Europe 63% (-1pt)

BUDGET £1,861 (-5%)

Vs Europe €2,019 (+3%)

HOLIDAYS IN THEIR OWN COUNTRY

25% (-1pt)

PREFERRED FOREIGN DESTINATIONS

Spain 19% (+1pt)

France 11% (=)

Italy 8% (-2pts) – Greece 8% (+1 pt)

ECOLOGICAL TRIPS

Has already been on one 9% Would be interested in it 31%

Ecological footprint of the trip plays a vital role in choosing a destination 10%

DOMINANT TRAVELER TYPE

Looking (online) for the best deals & benefits before booking

39% Vs Europe 34%

DREAM HOLIDAYS

IF THE HOLIDAY BUDGET WAS DOUBLED

Would travel more frequently 36% vs Europe 36%

FAVORITE MONUMENTS/SITES
TO VISIT

Pyramids 17%
Grand Canyon 11%
Great Wall of China 10%





GERMANY





HOLIDAY PLANS

HOLIDAY PLANS 63% (-1pt)

Vs Europe 63% (-1pt)

BUDGET €2,467 (+4%)
Vs Europe €2,019 (+3%)

HOLIDAYS IN THEIR OWN COUNTRY
29% (+2pts)

PREFERRED FOREIGN
DESTINATIONS
Spain 15% (=)
Italy 13% (-1pt)

Austria 8% (=)

ECOLOGICAL TRIPS

Has already been on one 9% Would be interested in it 25%

Ecological footprint of the trip plays a vital role in choosing a destination 14%

DOMINANT TRAVELER TYPE

Looking (online) for the best deals & benefits before booking

37% Vs Europe 34%

DREAM HOLIDAYS

IF THE HOLIDAY BUDGET WAS DOUBLED

Would travel more frequently 40% vs Europe 36%

FAVORITE MONUMENTS/SITES
TO VISIT

Eiffel Tower 16%
Pyramids 11%
Statue of Liberty 8%

(+XX / -XX) : Evolution vs 2018

GAME CHANGERS





SPAIN



HOLIDAY PLANS

HOLIDAY PLANS 60% (-1pt) *Vs Europe 63% (-1pt)*

BUDGET €1,798 (+8%) *Vs Europe €2,019 (+3%)*

HOLIDAYS IN THEIR OWN COUNTRY 51% (-5pts)

PREFERRED FOREIGN **DESTINATIONS** France 12% (=) - Italy 12% (+2pts)

Portugal 8% (+1pt)

UK 5% (+1pt)

ECOLOGICAL TRIPS

Has already been on one 25% Would be interested in it 40%

Ecological footprint of the trip plays a vital role in choosing a destination 18%

DOMINANT TRAVELER TYPE

Looking (online) for the best deals & benefits before booking 39% Vs Europe 34%

DREAM HOLIDAYS

IF THE HOLIDAY BUDGET **WAS DOUBLED**

Would travel more frequently 35% *vs Europe 36%*

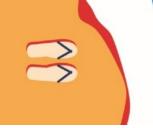
FAVORITE MONUMENTS/SITES TO VISIT

> **Eiffel Tower 16% Pyramids 12%** Taj Mahal 11%





ITALY





HOLIDAY PLANS

HOLIDAY PLANS 61% (-1pt) *Vs Europe 63% (-1pt)*

BUDGET €1,757 (-1%) Vs Europe €2,019 (+3%)

HOLIDAYS IN THEIR OWN COUNTRY
48% (-4pts)

PREFERRED FOREIGN
DESTINATIONS
Spain 13% (-1pt)
France 8% (=)
Greece 6% (-3pts)

ECOLOGICAL TRIPS

Has already been on one 16% Would be interested in it 39%

Ecological footprint of the trip plays a vital role in choosing a destination 24%

DOMINANT TRAVELER TYPE

Looking (online) for the best deals & benefits before booking

31% Vs Europe 34%

DREAM HOLIDAYS

IF THE HOLIDAY BUDGET WAS DOUBLED

Would travel more frequently 32% vs Europe 36%

FAVORITE MONUMENTS/SITES
TO VISIT

Eiffel Tower 9% Coliseum 6% Pyramids 5%





BELGIUM





HOLIDAY PLANS

HOLIDAY PLANS 65% (+2pts) *Vs Europe 63% (-1pt)*

> **BUDGET €2,242 (-3%)** *Vs Europe €2,019 (+3%)*

HOLIDAYS IN THEIR OWN COUNTRY 15% (-1pt)

> PREFERRED FOREIGN **DESTINATIONS France 32% (-2pts) Spain 19% (=)**

> > Italy 11% (-1pt)

ECOLOGICAL TRIPS

Has already been on one 14% Would be interested in it 32%

Ecological footprint of the trip plays a vital role in choosing a destination 13%

DOMINANT TRAVELER TYPE

Planning the bare minimum, such as hotel and transportation 32% Vs Europe 26%

DREAM HOLIDAYS

IF THE HOLIDAY BUDGET **WAS DOUBLED**

Would travel more frequently 40% vs Europe 36%

FAVORITE MONUMENTS/SITES TO VISIT

> Pyramids 12% Taj Mahal 8% Machu Picchu 7%

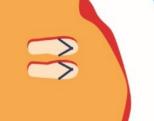
(+XX / -XX) : Evolution vs 2018

GAME CHANGERS





AUSTRIA





HOLIDAY PLANS

HOLIDAY PLANS 70% (+4pts)

Vs Europe 63% (-1pt)

BUDGET €2,627 (-1%)

Vs Europe €2,019 (+3%)

HOLIDAYS IN THEIR OWN COUNTRY

27% (-3pts)

PREFERRED FOREIGN DESTINATIONS

Italy 27% (-2pts)

Croatia 21% (-2pts)

Germany 12% (+1pt) - Spain 12%

assistance you live we care

(+2pts)

ECOLOGICAL TRIPS

Has already been on one 12% Would be interested in it 29%

Ecological footprint of the trip plays a vital role in choosing a destination 15%

DOMINANT TRAVELER TYPE

Looking (online) for the best deals & benefits before booking

40% Vs Europe 34%

DREAM HOLIDAYS

IF THE HOLIDAY BUDGET
WAS DOUBLED

Would travel more frequently 44% vs Europe 36%

FAVORITE MONUMENTS/SITES
TO VISIT

Eiffel Tower 19%
Pyramids 12%
Statue of Liberty 10%





SWITZERLAND





HOLIDAY PLANS

HOLIDAY PLANS 62% (-4pts)

Vs Europe 63% (-1pt)

BUDGET CHF 3,250 (=)
Vs Europe €2,019 (+3%)

HOLIDAYS IN THEIR OWN COUNTRY
18% (-2pts)

PREFERRED FOREIGN
DESTINATIONS
Italy 27% (+2pts)
France 19% (+1pt)
Spain 17% (-2pts)

ECOLOGICAL TRIPS

Has already been on one 15% Would be interested in it 36%

Ecological footprint of the trip plays a vital role in choosing a destination 16%

DOMINANT TRAVELER TYPE

Planning the bare minimum, such as hotel and transportation 35% *Vs Europe 26%*

DREAM HOLIDAYS

IF THE HOLIDAY BUDGET WAS DOUBLED

Would travel more frequently 38% vs Europe 36%

FAVORITE MONUMENTS/SITES
TO VISIT

Eiffel Tower 14%
Pyramids 14%
Great Wall of China 11%





POLAND





HOLIDAY PLANS

HOLIDAY PLANS 61% (+1pt) *Vs Europe 63% (-1pt)*

BUDGET Zł 4,341 (-3pts) *Vs Europe €2,019 (+3%)*

HOLIDAYS IN THEIR OWN COUNTRY 52% (+7pts)

PREFERRED FOREIGN **DESTINATIONS** Italy 9% (+1pt) - Greece 9% (+2pts) **Spain 8% (-1pt)**

Croatia 7% (+1pt)

ECOLOGICAL TRIPS

Has already been on one 21% Would be interested in it 35%

Ecological footprint of the trip plays a vital role in choosing a destination 26%

DOMINANT TRAVELER TYPE

Looking (online) for the best deals & benefits before booking **32%** *Vs Europe 34%*

DREAM HOLIDAYS

IF THE HOLIDAY BUDGET **WAS DOUBLED**

Would travel more frequently 37% *vs Europe 36%*

FAVORITE MONUMENTS/SITES TO VISIT

> **Eiffel Tower 12%** Pyramids 9% **Great Wall of China 9%**

(+XX / -XX) : Evolution vs 2018

GAME CHANGERS





PORTUGAL





HOLIDAY PLANS

HOLIDAY PLANS 60% (+1pt)

Vs Europe 63% (-1pt)

BUDGET €1,333 (-3%)
Vs Europe €2,019 (+3%)

HOLIDAYS IN THEIR OWN COUNTRY
47% (+2pts)

PREFERRED FOREIGN
DESTINATIONS
Spain 25% (-1pt)
France 9% (=)
Italy 7% (-3pts)

ECOLOGICAL TRIPS

Has already been on one 16% Would be interested in it 46%

Ecological footprint of the trip plays a vital role in choosing a destination 23%

DOMINANT TRAVELER TYPE

Looking (online) for the best deals & benefits before booking

32% Vs Europe 34%

DREAM HOLIDAYS

IF THE HOLIDAY BUDGET WAS DOUBLED

Would travel to other destinations 28% *vs Europe 17%*

FAVORITE MONUMENTS/SITES
TO VISIT

Eiffel Tower 15% Taj Mahal 10% Pyramids 8%





UNITED STATES





HOLIDAY PLANS

HOLIDAY PLANS 68% (=) *Vs Europe 63% (-1pt)*

BUDGET \$2,373 (-10%) *Vs Europe €2,019 (+3%)*

HOLIDAYS IN THEIR OWN COUNTRY 50% (+4pts)

> PREFERRED FOREIGN **DESTINATIONS**

Canada 5% (-1pt)- Mexico 5% (+1pt) Bahamas 2% (-1pt) – UK 2% (=) **Ireland 2% (=)**

ECOLOGICAL TRIPS

Has already been on one 15% Would be interested in it 31%

Ecological footprint of the trip plays a vital role in choosing a destination 11%

DOMINANT TRAVELER TYPE

Looking (online) for the best deals & benefits before booking 37% Vs Europe 34%

DREAM HOLIDAYS

IF THE HOLIDAY BUDGET **WAS DOUBLED**

Would travel more frequently 30% *vs Europe 36%*

FAVORITE MONUMENTS/SITES TO VISIT

Grand Canyon 22% Eiffel Tower / Mont Rushmore 11% Pyramids 8%





BRAZIL





HOLIDAY PLANS

HOLIDAY PLANS 68% (=)

Vs Europe 63% (-1pt)

BUDGET R\$ 5,058 (-3%) *Vs Europe €2,019 (+3%)*

HOLIDAYS IN THEIR OWN COUNTRY
32% (-1pt)

PREFERRED FOREIGN DESTINATIONS

Argentina 8% (-3pts)
Italy 5% (-1pt) - Portugal 5% (=)

France 4% (-1pt) – Espagne 4 % (=)

ECOLOGICAL TRIPS

Has already been on one 33% Would be interested in it 40%

Ecological footprint of the trip plays a vital role in choosing a destination 52%

DOMINANT TRAVELER TYPE

Planning every detail of your trip

27% Vs Europe 16%

DREAM HOLIDAYS

WAS DOUBLED

Travel to other destinations / Travel longer

21% vs Europe 20% / 17%

FAVORITE MONUMENTS/SITES
TO VISIT

Eiffel Tower 19%
Corcovado Christ 15%
Pyramids / Statue of Liberty 8%





